

A Butterfly Called Hope

The colorful flowers in Mama's garden reveal a strange-looking creature. "What is it? Does it sting? Does it bite?" Join in this photographic journey as the young girl and her mother care for the caterpillar. Watch as it transforms into a chrysalis and then emerges as a beautiful monarch butterfly. How can the young girl "claim" the butterfly as her own but still let it go free?

This is so much more than a picture book! This fun-to-read story is a launch pad for learning and discussion at home or in the classroom. We encourage adults and children together to explore the activities in the back of the book and on the book's homepage. Free online resources and support at ArbordalePublishing.com include:

- For Creative Minds (FCM) as seen in the book (in English & Spanish):
- * Monarch Life Cycle Sequencing
- * Vocabulary Matching Activity
- * Monarch Generations and Migrations
- * Raising Monarchs
- · Teaching Activities (to do at home or school):
- * Reading Questions
- ° Math
- ° Language Arts
- ° Science
- · Story & FCM Aligned to State and Core Standards
- Interactive Quizzes: Reading Comprehension, FCM, and Math Word Problems
- · Reading Levels: AR, Lexile, Fountas & Pinnell
- · Related Websites

Dual-language selectable eBook (English and Spanish) with auto-flip pages and audio are available for purchase online.

Thanks to Karen Oberhauser, Director of Monarchs in the Classroom and President of the Monarch Butterfly Sanctuary Foundation; and to Trecia Neal, biologist at the Fernbank Science Center and Monarchs Across Georgia for verifying the accuracy of the information in this book.

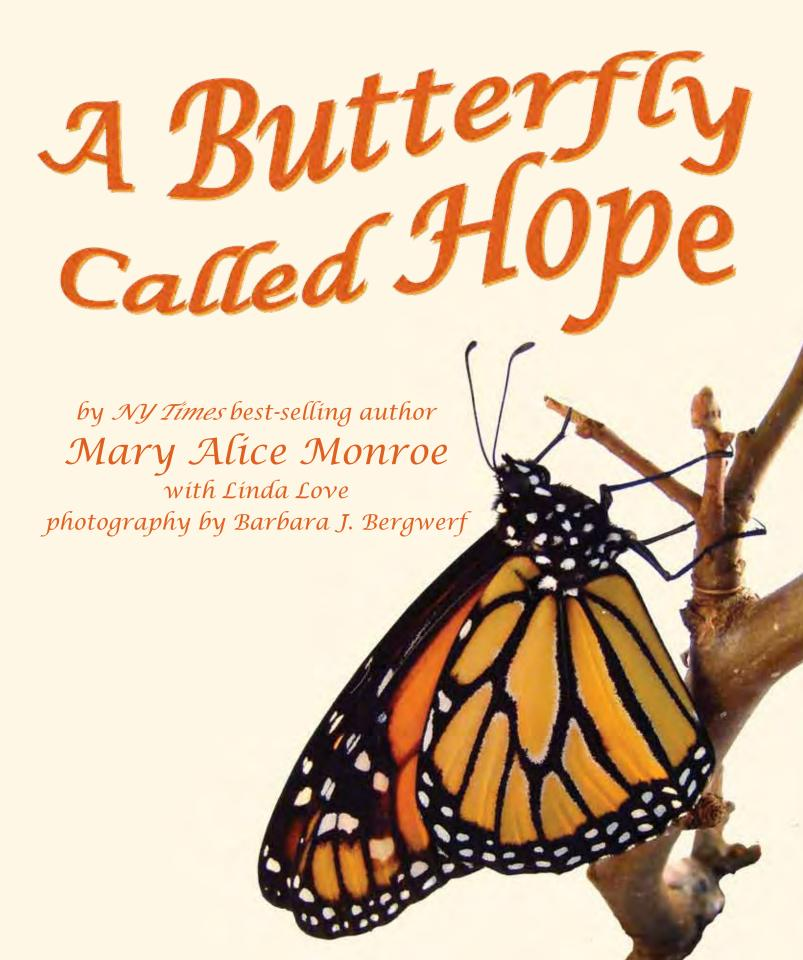
Mary Alice Monroe is the New York Times bestselling author of The Beach House, Swimming Lessons, Beach House Memories, Skyward, Sweetgrass, Time is a River, Last Light Over Carolina, and The Butterfly's Daughter among other novels. Her first children's book, Turtle Summer: A Journal for my Daughter (ASPCA Henry Bergh award-winner) was released to great acclaim in 2007 as a picture book companion to her adult novel, Swimming Lessons. A Butterfly Called Hope is her second children's photographic book and is the result of her monarch-raising research for The Butterfly's Daughter. Mary Alice is currently working on a trilogy of novels about dolphins. Look for a children's book to accompany that series. Visit Mary Alice's website at maryalicemonroe.com

Linda Love has been teaching butterfly biology for over twelve years. She founded butterfly habitats at The Children's Museum in Northeast Texas and at Boone Hall Plantation and Blackbeard's Cove in the South Carolina Lowcountry. Known as "Nana Butterfly," Linda shares her passion about the mystical monarch in classrooms and at conferences.

Barbara J. Bergwerf photo journals her nature-related volunteer involvement at the South Carolina Aquarium's Sea Turtle Hospital, the Island Turtle Team on Isle of Palms and Sullivan's Island, and the South Carolina Center for Birds of Prey. She's collaborated with best-selling novelist Mary Alice Monroe to share butterfly and loggerhead sea turtle photos with children through A Butterfly Called Hope and the award-winning Turtle Summer: A Journal for my Daughter. Her incredible photos also grace the award-winning children's book, Carolina's Story: Sea Turtles Get Sick Too! Visit Barbara's website at bergwerfgraphics.com.




Mary Alice Monroe, Barbara J. Bergwerf and Linda Love



In my mother's garden there are many flowers: pink, blue, yellow and orange.

They open their petals to the sun. I call them flying flowers.






I look at a green milkweed leaf and see a bright yellow and black bug staring back at me.



Chewing . . . chewing . . . chewing.





"Mommy, come quick! What is it? Will it bite me? Or sting me? Will it make me sick?"

"Don't be afraid," my mother says. "It won't hurt you. That is a caterpillar. Someday it will grow to be a beautiful butterfly."






"What kind of butterfly will it be?" I ask, still afraid.

My mother says, "Let's take the caterpillar to Nana Butterfly. She will know."



We place the caterpillar gently on a leaf in a big glass jar. I carry it in my lap in my mother's car.



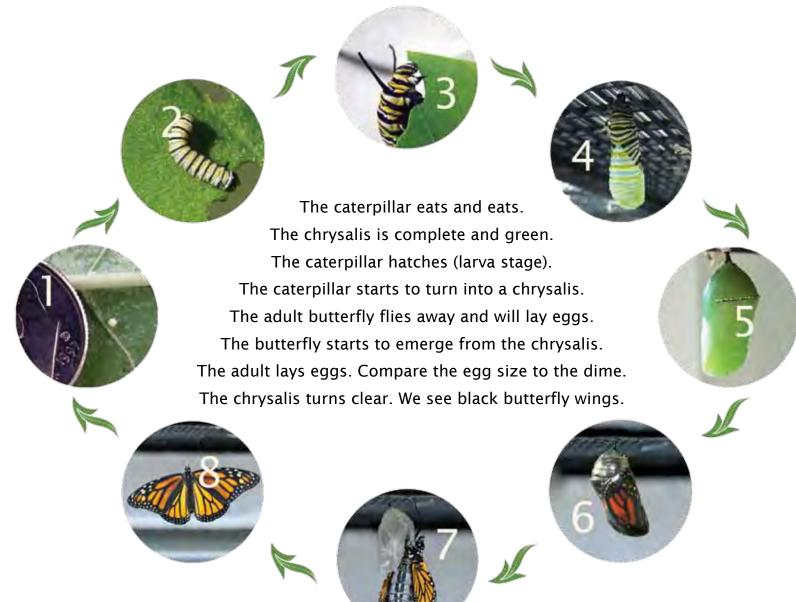


For Creative Minds

This For Creative Minds educational section contains activities to engage children in learning while making it fun at the same time. The activities build on the underlying subjects introduced in the story. While older children may be able to do these activities on their own, we encourage adults to work with the young children in their lives. Even if the adults have long forgotten or never learned this information, they can still work through the activities and be experts in their children's eyes! Exposure to these concepts at a young age helps to build a strong foundation for easier comprehension later in life. This section may be photocopied or printed from our website by the owner of this book for educational, noncommercial uses. Cross-curricular teaching activities for use at home or in the classroom, interactive quizzes, and more are available online. Go to www.ArbordalePublishing.com and click on the book's cover to explore all the links.


Monarch Life Cycle Sequencing

Put the descriptions of the butterfly life cycle stages in order to match the pictures.



Answers: 1) Adult lays eggs. 2) The caterpillar hatches. 3) The caterpillar eats. 4) The caterpillar starts to turn into a chrysalis. 5) The green chrysalis is complete. 6) The chrysalis turns clear. 7) The butterfly emerges. 8) The butterfly flies away.

Butterfly Vocabulary Matching Activity



- 1. This is the final and adult stage of this insect's life cycle.
- 2. This is the second stage of the life cycle when the caterpillar is an eating machine and grows. Under normal summer temperatures, this stage lasts from nine to fourteen days.
- 3. This is the "resting stage" during which a caterpillar changes into a butterfly. This third stage of development lasts ten to fourteen days under normal summer conditions and is also called "pupa."
- 4. This is laid by an adult female on a milkweed leaf and is the first stage of the life cycle.
- 5. A special word for caterpillar droppings (poop).
- 6. The only plants on which butterflies and other insects lay their eggs. Monarchs only use milkweed. There are over 100 types of milkweed. Other butterflies use other plants.
- 7. This is the time between molts of the caterpillar when the body grows. Monarch caterpillars have five.
- 3. This is a life-cycle change of an insect to an adult.
- 9. This journey from one location to another is usually to follow food sources and climate changes.
- 10. As a caterpillar grows, it sheds its outer layer of skin with a new, bigger skin underneath that will then harden.
- 11. The sugary juice made by flowers that is used as food by butterflies and other insects.
- 12. A butterfly uses this straw-like tongue to drink water and nectar. When not in use, the butterfly curls it up and keeps it out of the way.

Molt, 11) Nectar, 12) Proboscis

Answers: 1) Butterfly, 2) Larva, 3) Chrysalis, 4) Egg, 5) Frass, 6) Host Plant, 7) Instar, 8) Metamorphosis, 9) Migration, 10)

Monarch Generations and Migrations



Spring Summer Fall Winter

Summer Summer Fall Did you know that sort

Most of us are familiar with birds migrating in the spring and fall. Did you know that some insects, like the monarch butterfly, migrate too?

The Generations

The generation that spent the winter in Mexico will fly north to look for milkweed. These monarchs will lay eggs and after a very long life, will die.

First generation—March and April: The eggs hatch into caterpillars, form chrysalises, and emerge as butterflies. These butterflies continue to migrate north to the area around where their parents hatched, laying eggs along the way.

Second generation—May, June and July: The eggs hatch into caterpillars, form chrysalises, and emerge as butterflies.

Third generation—July and August: The eggs hatch into caterpillars, form chrysalises, emerge as butterflies, and then lay their eggs.

Fourth generation—August, September and October: The eggs hatch into caterpillars, form chrysalises, and emerge as butterflies. Depending on the population to which they belong, monarchs migrate south to Southern California or Mexico where it is warm enough for them to survive the winter. Even though these butterflies have never been there before, they somehow find their way and usually even go to the same trees as their great-grandparents! Once there, the butterflies stay through the winter. Monarchs in Florida do not migrate. Some scientists are studying whether some "East Coast" monarchs migrate to Florida instead of Mexico.

Fourth generation (still)—February and March: Monarch butterflies start flying north again and lay their eggs. The cycle starts again!



Raising Monarchs



You will need a safe habitat for the caterpillars and lots of fresh milkweed. You should use milkweed that is native to your area. For more detailed information, please go to the "teaching activities" by clicking on the book's cover at ArbordalePublishing.com.

Caring for the caterpillars

Monarch caterpillars are very hungry but they *only* eat milkweed leaves! Add leaves to the habitat daily. When the caterpillars get bigger, they will eat a lot, so be sure to check often and add leaves as needed.

Keep the leaves moist by adding water to small containers or wrap the ends in a damp paper towel. If they are not fresh, keep extra milkweed leaves in a plastic bag in the refrigerator.

Keep the habitat clean by removing the frass and dried leaves and changing the paper towels often.

Things to watch for:

If your caterpillar wanders off and stops moving, do not disturb it. It is molting.

Don't let your caterpillars get too crowded or your habitat dirty. Bacteria can form that can make your caterpillars sick.

After 10-14 days, your large caterpillar will stop eating and wander to the top of the habitat. First it will spin a silk knot, then tuck in its feet in and hang head down. It looks like a "J." After about 14 hours, it will begin to twist and do a "pupa dance" as it changes into a pale green chrysalis.

About two weeks later, the chrysalis will look black. This means that your butterfly will emerge in about 24 hours!

Monarchs usually emerge early in the morning—it happens fast so don't miss it! The butterfly will pop out and hang on the chrysalis shell for two hours while it pumps fluid into the wings. You can watch the wings grow. This is the most dangerous time for a butterfly. If it falls, or if it is touched, the wings will be damaged and it won't fly. The new butterfly will hang for several hours while the wings dry.

Three to four hours after the butterfly emerges it is safe to release to the garden. The butterfly doesn't eat until the day after it is born, so if it is raining, you can keep your butterfly in a flight cage for a day or two.

Release the butterfly in your garden where there are flowers. If you live in a city, you can release the butterfly in a park or a garden center, but be sure not to release it where people have sprayed pesticides.

Thanks to Karen Oberhauser, Director of Monarchs in the Classroom Program and President of the Monarch Butterfly Sanctuary Foundation; and to Trecia Neal, biologist at the Fernbank Science Center and Monarchs Across Georgia for verifying the accuracy of the information in this book.

Library of Congress Cataloging-in-Publication Data

Monroe, Mary Alice, author.

A butterfly called Hope / by NY Times best-selling author Mary Alice Monroe, with Linda Love; photography by Barbara J. Bergwerf.

pages cm Audience: 4-9.

Audience: K to grade 3.

ISBN 978-1-60718-854-4 (hardcover English) -- ISBN 978-1-60718-856-8 (pbk. English) -- ISBN 978-1-60718-857-5 (downloadable (pdf) ebook) -- ISBN 978-1-60718-859-9 (interactive web-based ebook) -- ISBN 978-1-60718-858-2 (downloadable (pdf) Spanish ebook)

1. Monarch butterfly--Juvenile literature. 2. Butterflies--Juvenile literature. 3. Caterpillars--Juvenile literature. 4. Metamorphosis--Juvenile literature. I. Love, Linda, 1944- author. II. Bergwerf, Barbara J., illustrator. III. Title.

QL561.D3M664 2013 595.78'9--dc23

2013013641

Translated into Spanish by Rosalyna Toth: Una mariposa llamada Esperanza



Lexile® Level: 430

Educator keywords: butterfly life cycle, metamorphosis

Text Copyright 2013 © by Mary Alice Monroe Illustration Copyright 2013 © by Barbara J. Bergwerf

The "For Creative Minds" educational section may be copied by the owner for personal use or by educators using copies in classroom settings

Manufactured in China, June 2014 This product conforms to CPSIA 2008 Second Printing

Arbordale Publishing formerly Sylvan Dell Publishing Mt. Pleasant, SC 29464 www.ArbordalePublishing.com



If you enjoy this book, look for other Arbordale titles by Mary Alice Monroe and/or Barbara J. Bergwerf:



"What a great resource for parents and classroom teachers to use! The photography is excellent and the biology is told in a way that invites curiosity and leaves you with a desire to know more. This book comes at a critical time in the monarch story and will be welcome on every shelf." — Trecia Neal, Biologist Fernbank Science Center/Monarch Conservation Specialist

"This book provides an excellent introduction to the natural world for children through rearing of monarchs. The book also provides a fun learning experience, giving kids insight into the complexity of the miraculous natural world, as exhibited by the monarch butterfly and its fantastic migration." — Billy McCord, SC Department of Natural Resources Biologist

Includes 4 pages of
learning activities.

Look for more free activities
online at
ArbordalePublishing.com